

December 2020 Bike/Ped Report

<u>BMTS</u>

December 1, 2020 → December 31, 2020

Total December Counts £ 12/01/2020 → 12/31/2020 Total

61,556 **-47.1%**

Compared to 11/01/2020 → 11/30/2020

Rolling Total Counts

→ 2020-12-31 23:59

Total

2,461,059

December Daily Average

£ 12/01/2020 → 12/31/2020

Daily Average

1,986

-48.8%


Rolling Daily Average

Daily Average

4.393

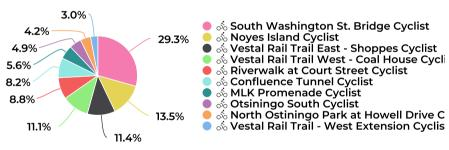
Pedestrian Distribution by Site

12/01/2020 → 12/31/2020



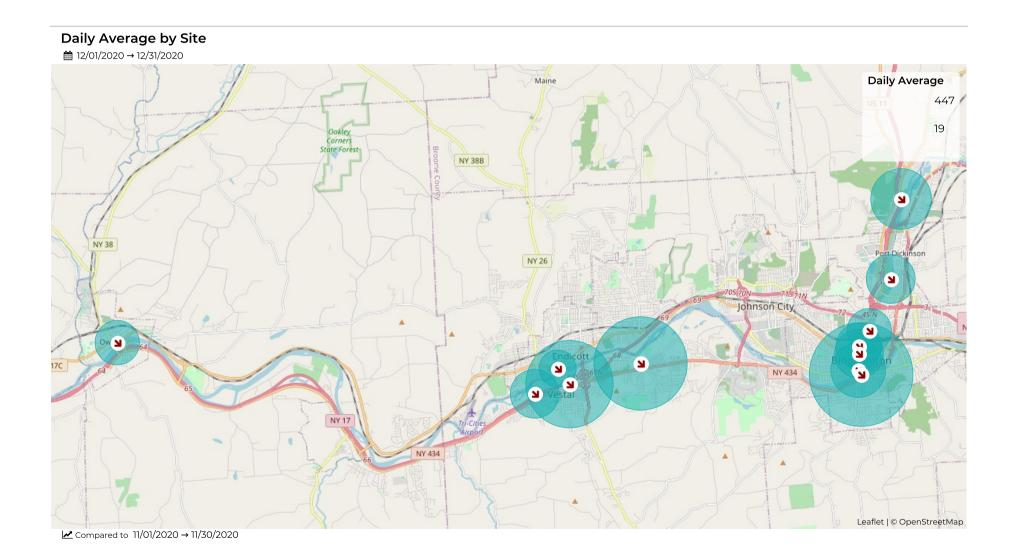
Cyclist Distribution by Site

12/01/2020 → 12/31/2020





December 1, 2020 → December 31, 2020





December 1, 2020 → December 31, 2020

Cyclist Summary by Site

12/01/2020 → 12/31/2020

Site	Total		Average		Peak Count		Peak Period	
South Washington St. Bridge Cyclist	1,688	∨ -48.6%	54	∨ -50.2%	121	∨ -52.0%	Fri Dec 11, 2020	Sat Nov 7, 2020
Noyes Island Cyclist	778	∨ -83.0%	25	∨ -83.5%	66	∨ -77.6%	Fri Dec 11, 2020	Thu Nov 12, 2020
Vestal Rail Trail East - Shoppes Cyclist	657	∨ -66.4%	21	∨ -67.5%	72	∨ -66.2%	Fri Dec 11, 2020	Sat Nov 7, 2020
Vestal Rail Trail West - Coal House Cyclist	636	∨ -67.3%	21	∨ -68.3%	69	∨ -69.6%	Fri Dec 11, 2020	Sat Nov 7, 2020
Riverwalk at Court Street Cyclist	507	∨ -75.3%	16	∨ -76.1%	81	∨ -59.9%	Fri Dec 11, 2020	Sat Nov 7, 2020
Confluence Tunnel Cyclist	469	∨ -69.3%	15	∨ -70.3%	49	∨ -67.5%	Fri Dec 11, 2020	Sat Nov 7, 2020
MLK Promenade Cyclist	320	∨ -65.2%	10	∨ -66.3%	33	∨ -60.7%	Fri Dec 11, 2020	Sat Nov 7, 2020
Otsiningo South Cyclist	283	∨ -81.0%	9	∨ -81.6%	61	∨ -73.4%	Sat Dec 12, 2020	Sat Nov 7, 2020
North Ostiningo Park at Howell Drive Cyclist	244	∨ -82.0%	8	∨ -82.6%	51	∨ -75.4%	Sat Dec 12, 2020	Sat Nov 7, 2020
Vestal Rail Trail - West Extension Cyclist	170	∨ -79.3%	5	∨ -80.0%	44	∨ -64.5%	Fri Dec 11, 2020	Sat Nov 7, 2020

Compared to 11/01/2020 → 11/30/2020



December 1, 2020 → December 31, 2020

Pedestrian Summary by Site

12/01/2020 → 12/31/2020

Site	Total		Average		Peak Count		Peak Period	
South Washington St. Bridge Pedestrian	12,167	∨ -26.0%	392	∨ -28.4%	580	∨ -40.5%	Fri Dec 11, 2020	Wed Nov 4, 2020
Vestal Rail Trail East - Shoppes Pedestrian	11,019	∨ -27.8%	355	∨ -30.1%	699	∨ -24.5%	Sun Dec 27, 2020	Sat Nov 7, 2020
Vestal Rail Trail West - Coal House Pedestrian	9,883	∨ -27.7%	319	∨ -30.1%	666	∨ -19.3%	Sun Dec 27, 2020	Sat Nov 7, 2020
North Ostiningo Park at Howell Drive Pedestrian	4,961	∨ -53.0%	160	∨ -54.5%	456	∨ -40.2%	Sat Dec 12, 2020	Sun Nov 8, 2020
Confluence Tunnel Pedestrian	3,645	∨ -55.3%	118	∨ -56.8%	267	∨ -57.6%	Sat Dec 12, 2020	Fri Nov 6, 2020
Vestal Rail Trail - West Extension Pedestrian	2,904	∨ -50.6%	94	∨ -52.2%	845	▲ 66.0%	Fri Dec 25, 2020	Sat Nov 7, 2020
Otsiningo South Pedestrian	2,553	∨ -62.2%	82	∨ -63.4%	331	∨ -38.7%	Fri Dec 11, 2020	Sun Nov 8, 2020
Riverwalk at Court Street Pedestrian	2,540	∨ -68.1%	82	∨ -69.1%	319	∨ -42.8%	Thu Dec 3, 2020	Sat Nov 7, 2020
Owego Riverwalk	2,107	∨ -47.9%	68	∨ -49.6%	219	∨ -28.7%	Sat Dec 12, 2020	Sat Nov 7, 2020
MLK Promenade Pedestrian	2,045	∨ -49.0%	66	∨ -50.6%	128	∨ -49.6%	Sat Dec 12, 2020	Tue Nov 10, 2020
Noyes Island Pedestrian	1,378	∨ -45.8%	44	∨ -47.5%	87	∨ -46.3%	Wed Dec 30, 2020	Sat Nov 7, 2020

Compared to 11/01/2020 → 11/30/2020

