December Eco Counter Report





BMTS 01/08/2024

December 1, 2023 → December 31, 2023

Monthly Total Counts

Total

70,045 +18.9%

✓ Compared to $12/02/2022 \rightarrow 01/01/2023$

Rolling Total Counts

M Whole Period

Total

6,709,977

Monthly Daily Average

Ħ 12/01/2023 → 12/31/2023

Daily Average

2,260

+18.9%

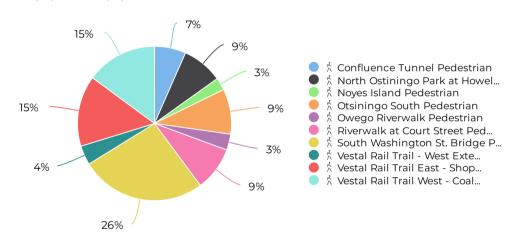
Rolling Daily Average

Daily Average

3,866

Pedestrian Distribution by Site

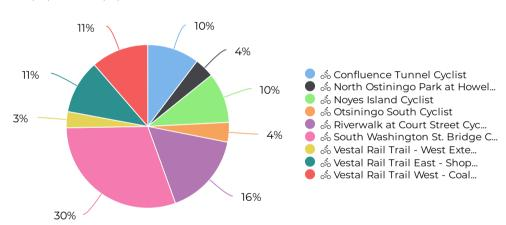
 \Box 12/01/2023 \rightarrow 12/31/2023



Cyclist Distribution by Site

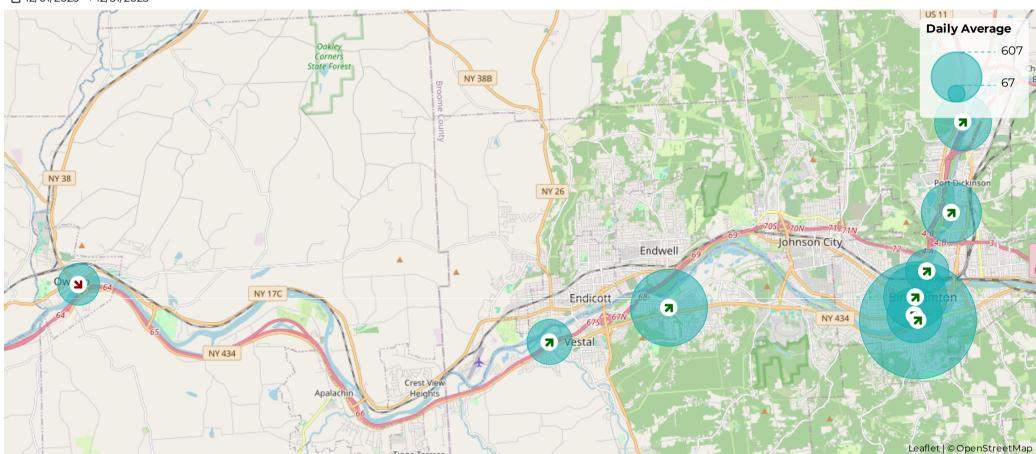
 \angle Compared to $12/02/2022 \rightarrow 01/01/2023$

12/01/2023 → 12/31/2023



1

December 1, 2023 → December 31, 2023



∠ Compared to 12/02/2022 → 01/01/2023

December 1, 2023 → December 31, 2023

Site	Total		Daily Average		Peak Day		Peak Count	
Confluence Tunnel Cyclist	910	^ 68.8%	29	^ 68.8%	Sat Dec 9, 2023	Mon Dec 5, 2022	56	▲ 36.6%
North Ostiningo Park at Howell Drive Cyclist	332	~ 23.4%	11	^ 23.4%	Sat Dec 2, 2023	Sat Dec 31, 2022	29	∨ -25.6%
Noyes Island Cyclist	857	~ 30.6%	28	~ 30.6%	Fri Dec 1, 2023	Wed Dec 7, 2022	75	~ 33.9%
Otsiningo South Cyclist	348	4 8.7%	11	4 8.7%	Sat Dec 9, 2023	Sat Dec 31, 2022	44	~ 76.0%
Riverwalk at Court Street Cyclist	1,414	∨ -6.7%	46	∨ -6.7%	Sun Dec 24, 2023	Sat Dec 31, 2022	110	^ 26.4%
South Washington St. Bridge Cyclist	2,636	~ 37.1%	85	~ 37.2%	Fri Dec 15, 2023	Fri Dec 9, 2022	128	^ 13.3%
Vestal Rail Trail - West Extension Cyclist	282	→ -7.5%	9	∨ -7.5%	Sat Dec 2, 2023	Fri Dec 30, 2022	31	∨ -24.4%
Vestal Rail Trail East - Shoppes Cyclist	939	^ 16.9%	30	^ 16.9%	Sat Dec 9, 2023	Thu Dec 29, 2022	55	∨ -16.7%
Vestal Rail Trail West - Coal House Cyclist	984	^ 28.8%	32	^ 28.8%	Sat Dec 9, 2023	Thu Dec 29, 2022	64	∨ -3.0%

✓ Compared to $12/02/2022 \rightarrow 01/01/2023$



December 1, 2023 → December 31, 2023

Pedestrian Summary by Site ☐ 12/01/2023 → 12/31/2023

Site	Total		Daily Average		Peak Day		Peak Count	
Confluence Tunnel Pedestrian	4,064	^ 29.1%	131	^ 29.1%	Wed Dec 27, 2023	Wed Dec 7, 2022	214	∨ -5.3%
North Ostiningo Park at Howell Drive Pedestrian	5,225	^ 11.4%	169	^ 11.4%	Fri Dec 15, 2023	Sun Jan 1, 2023	330	∨ -17.7%
Noyes Island Pedestrian	1,605	~ 3.0%	52	~ 3.0%	Sun Dec 31, 2023	Fri Dec 23, 2022	100	∨ -44.1%
Otsiningo South Pedestrian	5,799	~ 30.8%	187	~ 30.8%	Sat Dec 2, 2023	Fri Dec 30, 2022	380	~ 3.8%
Owego Riverwalk Pedestrian	2,072	∨ -16.5%	67	∨ -16.5%	Fri Dec 1, 2023	Fri Dec 2, 2022	418	~ 23.7%
Riverwalk at Court Street Pedestrian	5,661	^ 18.5%	183	^ 18.5%	Sat Dec 2, 2023	Sat Dec 3, 2022	853	~ 87.1%
South Washington St. Bridge Pedestrian	16,181	^ 29.9%	522	^ 29.9%	Sat Dec 2, 2023	Sat Dec 3, 2022	917	∨ -1.3%
Vestal Rail Trail - West Extension Pedestrian	2,483	^ 17.5%	80	^ 17.5%	Fri Dec 8, 2023	Sun Jan 1, 2023	209	^ 13.0%
Vestal Rail Trail East - Shoppes Pedestrian	9,110	^ 13.8%	294	^ 13.8%	Sat Dec 9, 2023	Fri Dec 30, 2022	494	∨ -29.9%
Vestal Rail Trail West - Coal House Pedestrian	9,143	~ 11.1%	295	~ 11.1%	Sat Dec 9, 2023	Fri Dec 30, 2022	499	∨ -27.6%

✓ Compared to $12/02/2022 \rightarrow 01/01/2023$

December 1, 2023 → December 31, 2023

Site	Total		Daily Average		Peak Day		Peak Count	
Confluence Tunnel	4,974	▲ 34.9%	160	^ 34.9%	Wed Dec 27, 2023	Wed Dec 7, 2022	239	∨ -4.4%
North Ostiningo Park at Howell Drive	5,557	~ 12.1%	179	^ 12.1%	Fri Dec 15, 2023	Sun Jan 1, 2023	353	∨ -16.4%
Noyes Island	2,462	^ 11.2%	79	^ 11.2%	Fri Dec 1, 2023	Fri Dec 23, 2022	139	∨ -26.1%
Otsiningo South	6,147	▲ 31.7%	198	~ 31.7%	Sat Dec 2, 2023	Fri Dec 30, 2022	411	▲ 5.1%
Owego Riverwalk	2,072	∨ -16.5%	67	∨ -16.5%	Fri Dec 1, 2023	Fri Dec 2, 2022	418	~ 23.7%
Riverwalk at Court Street	7,075	^ 12.4%	228	^ 12.4%	Sat Dec 2, 2023	Sat Dec 3, 2022	920	▲ 74.6%
South Washington St. Bridge	18,817	▲ 30.9%	607	~ 30.9%	Sat Dec 2, 2023	Sat Dec 3, 2022	1,013	^ 2.2%
Vestal Rail Trail - West Extension	2,765	^ 14.3%	89	^ 14.3%	Fri Dec 8, 2023	Sun Jan 1, 2023	230	~ 8.0%
Vestal Rail Trail East - Shoppes	10,049	^ 14.1%	324	^ 14.1%	Sat Dec 9, 2023	Fri Dec 30, 2022	549	∨ -28.1%
Vestal Rail Trail West - Coal House	10,127	^ 12.6%	327	^ 12.6%	Sat Dec 9, 2023	Fri Dec 30, 2022	563	∨ -25.3%

✓ Compared to $12/02/2022 \rightarrow 01/01/2023$

